Technical sheet:

# 280 TJ



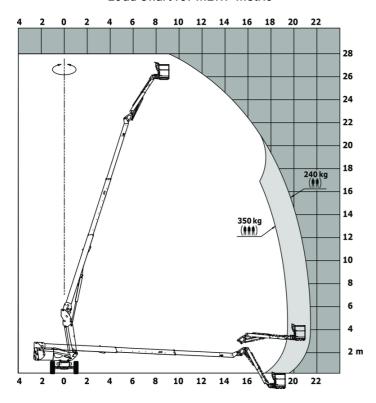


	280 13 Greateu (	<b>280 TJ</b> Created of November 29, 2023 at 11.29.25 AM 010	
Capacities		Metric	
Working height	h21	27.73 m	
Floor height (access)	h20	0.40 m	
Platform height	h7	25.73 m	
Max. outreach		21.45 m	
Pendular arm rotation (top / bottom)		+56.80 ° / -62 °	
Platform capacity / capacity (maximum)	Q	350.24 kg / 350 kg	
Turret rotation		360 °	
Platform rotation (right / left)		90 ° / 90 °	
Number of people (indoor / outdoor)		3 / 2	
Weight and dimensions			
Platform weight*		16500 kg	
Platform dimensions (length x width)	lp / ep	2.30 m x 0.90 m	
Overall length	l1	11.36 m	
Overall width	b1	2.48 m	
Overall height	h17	2.73 m	
Overall length (stowed)	19	8.09 m	
Overall height (stowed) **	h18	2.71 m	
Telescopic jib length retracted / extended	1110	2800 mm / 4300 mm	
Counterweight offset (turret at 90°)	a7	1.43 m	
External turning radius	Wa3	4.35 m	
Ground clearance at centre of wheelbase	m2	0.41 m	
Wheelbase	У	2.80 m	
Performances	,	2.00 111	
Drive speed - stowed		4.50 km/h	
Drive speed - raised		0.80 km/h	
Gradeability		40 %	
Permissible leveling		4°	
Wheels		-	
Tires type		Solid Tires Cured-On	
Drive wheels (front / rear)		2 / 2	
Steering wheels (front / rear)		2/2	
		2/2	
Braking wheels (front / rear) Engine/Battery		272	
		Yanmar - 4TNV88C	
Engine brand / model			
I.C. Engine power rating / Power (kW)		46 Hp / 34.30 kW	
Miscellaneous		21.22   / 2	
Ground Pressure		21.30 dan/cm2	
Hydraulic Pressure		400 bar	
Hydraulic tank capacity		941	
Fuel tank		76 I	
Noise to environment (LwA)		< 102 dB	
Vibration on hands/arms		< 0.50 m/s²	
Standards compliance			
This machine is in compliance with:		European directives: 2006/42/EC- Machinery (revised EN280:2013) - 2004/108/EC (EMC) - 2006/95/EC (Low voltage)	

<sup>\*</sup>Varies according to options and standards of the country to which the machine is delivered \*\* According to "REDUCE cycle"  $\,$ 

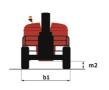
## 280 TJ - Load chart

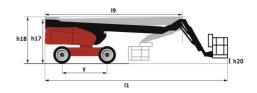
### Load Chart for MEWP Metric



# 280 TJ - Dimensional drawing







# **Equipment**

#### Standard

230V Predisposition

4 simultaneous movements

4 wheel drive

4 wheel steer with crab mode

Audible alarm and illuminated indicator lamp (leveling, overload, lowering)

Backup electrical pump

CAN bus technology

Connected machine

Continuous turret rotation

Dead man pedal

Differential locking on rear axle

Emergency stop button in platform and on frame

Engine on swivel chair

Engine with DPF

Front axle with limited slip

Fuel gauge with low level indicator

Horn in the platform

Hour meter

LED rotating beacon

Large basket with three entries

Oscillating front axle

Remote control for transport

Stop & Go system

Telescopic jib

Turret orientation information

X Y function

#### Optional

Additional storage boxes

Battery blanket

Battery cut-off

Biodegradable hydraulic oil - Grade 32

Cold weather protection oil

Engine Block Heater

Highly capacity battery Hydraulic oil heater

Large basket 2.30m with lateral door

Lockable fuel cap

Narrow basket 1.80m

Non marking solid tyres

Onboard generator (3,5 or 5 kW)

Panel cradle

Personalized paintwork

Pipe cradle

Safety kit - Harness + helmet

Safety valve

Screen protection on the lower box control

Secondary Protection System (SPS)

Socket 230 V + differential circuit breaker

Spark arrester

Working light





#### **Head Office**

B.P. 249 - 430 rue de l'Aubinière 44150 Ancenis Cedex - France Tel: +33 (0)2 40 09 10 11 - Fax: +33 (0)2 40 09 10 97 www.manitou.com



This publication provides a description of the configuration versions and options for Manitou products, which may differ for equipment. The equipment presented in this brochure may be part of a series, as an option, or it may not be available, depending on the versions. Manitou reserves the right, at any time and without notice, to amend the specifications described and represented. The specifications provided do not bind the manufacturer. For more details, please contact your Manitou agent. This is not a contractually binding document. The presentation of the products is not contractually binding. List of specifications non-exhaustive. The logos as well as the visual identity of the company are owned by Manitou and cannot be used without authorisation. All rights reserved. The photos and diagrams contained in this brochure are only provided for consultation and information purposes.

MANITOU BF SA - Limited company with board of directors - Share capital: 39,668,399 euros - 857 802 508 RCS Nantes